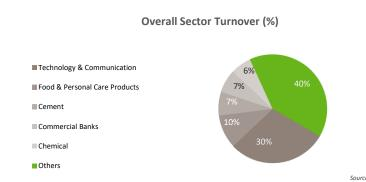
## **MARKET WRAP**



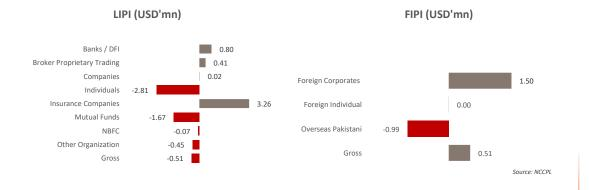
KSE-100 Index		KSE-All Index		KSE-30 Index		KMI-30 Index		KMI-All Index		
	407 mn	▲ 0.26%	979 mn	▲ 0.49%	97 mn	▲ 0.36%	158 mn	▲ 0.38%	434 mn	▲ 0.36%
	65,450.18	170.02	43,492.50	212.86	21,867.52	78.08	110,827.5	423.65	31,803.05	113.43

### **Market Summary**

The stock market on Thursday remained volatile throughout the day and concluded the session in the green zone amid the market entering a consolidation stage after testing the crucial range of 64,600 - 63,800.. The Benchmark KSE-100 index made an intra-day high and low at 65,622.55 (342.39 points) and 64,437.69 (-842.47 points) respectively while closed at 65,450.18 by gaining 170.02 points. PKR in today's interbank appreciate by Rs0.3 against USD and closed at Rs283.51. The value of shares traded during the day was Rs 23.742 billion. Market capitalization stood at around Rs9.398 trillion. Overall, trading volumes for the day decreased to 981 million shares compared with Wednesday's tally of 1358 million. KOSM was the volume leader with 160.2 million shares, gaining Rs0.78 to close at Rs5.42. It was followed by BOP with 89.7 million shares, gaining Rs0.71 to close at Rs7 and HASCOLDEF with 79.3 million shares, gaining Rs0.74 to close at Rs8.44.







Abbasi and Company (Private) Limited

# PORTFOLIO INVESTMENTS (SECTOR WISE)



### (USD' mn)

		Cement	Banks	Fertilizer	Food	E&P	ОМС	Power	Tech	Textile	Others	Gross
	Banks / DFI	0.02	0.29	-0.09	-	0.50	0.45	-0.64	0.13	0.09	0.06	0.80
	Broker Proprietary Trading	-0.16	-0.17	0.12	-0.06	0.08	0.21	0.03	0.01	-0.00	0.34	0.41
	Companies	-0.07	0.16	-0.06	-0.01	0.35	0.08	-0.11	0.03	0.03	-0.38	0.02
LIPI	Individuals	-0.22	-0.33	-1.08	0.04	-0.42	-0.44	0.17	-0.08	-0.10	-0.36	-2.81
Portfolio	Insurance Companies	0.26	0.42	1.16	0.00	1.03	-0.10	0.11	0.02	-0.03	0.38	3.26
	Mutual Funds	-0.20	-0.15	-0.34	0.01	-0.34	-0.26	-0.03	-0.17	-0.01	-0.19	-1.67
	NBFC	0.00	-0.01	-0.03	-0.01	-0.01	0.02	-0.00	0.00	-	-0.03	-0.07
	Other Organization	-0.13	-0.06	-0.05	-0.02	-0.10	0.03	0.00	0.01	-	-0.14	-0.45
	LIPI Total	-0.49	0.15	-0.37	-0.05	1.09	-0.01	-0.46	-0.04	-0.03	-0.31	-0.51

### (USD' mn)

			Cement	Banks	Fertilizer	Food	E&P	ОМС	Power	Tech	Textile	Others	Gross
		Foreign Corporates	0.37	0.22	0.53	-	-0.62	-0.05	0.48	-0.09	0.05	0.61	1.50
	<b>FIPI</b> Portfolio	Foreign Individual	0.00	-	-	-0.00	-	-0.00	-0.00	-	-	0.00	0.00
	101110110	Overseas Pakistani	0.13	-0.38	-0.16	0.05	-0.47	0.05	-0.02	0.13	-0.02	-0.30	-0.99
		Total	0.49	-0.15	0.37	0.05	-1.09	0.01	0.46	0.04	0.03	0.31	0.51

Source: NCCPL

Abbasi and Company (Private) Limited

# **INSIDER TRANSACTIONS**



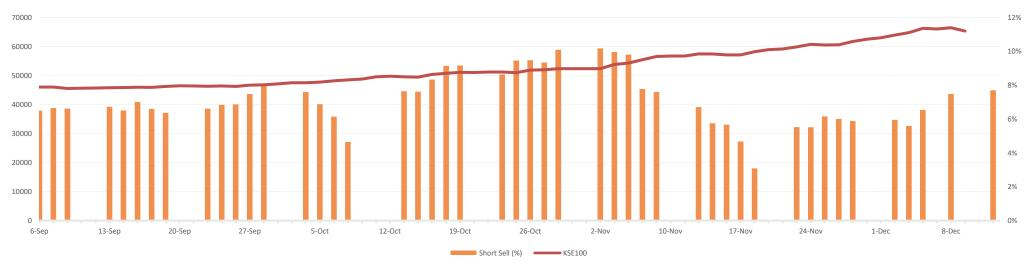
Sr. No.	Transaction Date	Symbol	Insider Name	Designation	Buy	Sell	Avg. Rate	Net Shares	Net Value
1	13/Dec/23	конс	Nadeem Atta Sheikh	Executive Director	-	14,500	232.80	-14,500	-3,375,600
2	12/Dec/23	BIFO	Himayat Ullah	Independent Director	-	5,000	130.25	-5,000	-651,250
3	13/Dec/23	PNSC	Capt. Sarfaraz Inayatullah Qureshi	Non-Executive Director	10,000	-	236.31	10,000	2,363,100

Abbasi and Company (Private) Limited

## **FUTURES OPEN INTEREST**



### KSE-100 VS % Short Sell Of Total Open Interest



#### Wednesday, December 13, 2023

Top 10 Short Sold Scrips	Short Sell Volume ('000)	% Of Open Interest	% Of Free Float	Last Day Short Sell Vol. ('000)	Change (%)
TREET-DECB	3,479	82.83%	4.33%	5,189	33.0% ▼
ATRL-DEC	510	22.75%	1.20%	581	12.3% ▼
PRL-DEC	2,476	9.42%	1.11%	3,214	23.0% ▼
AGL-DEC	2,195	38.44%	1.02%	2,865	23.4% ▼
AIRLINK-DECB	972	5.03%	0.98%	1,320	26.4% ▼
NRL-DEC	226	11.53%	0.86%	300	24.5% ▼
UNITY-DEC	2,836	7.19%	0.68%	2,790	1.6% ▲
DGKC-DEC	1,410	15.75%	0.64%	1,269	11.2% ▲
PSMC-DEC	110	12.06%	0.50%	134	17.6% ▼
SHEL-DECB	233	8.08%	0.44%	253	8.0% ▼

## **DISCLAIMER**

This report has been prepared by Abbasi & Company (Private) Limited and is provided for information purposes only. Under no circumstances, this is to be used or considered as an offer to sell or solicitation of any offer to buy. While reasonable ror been taken to ensure that the information contained therein is not untrue or misleading at the time of publication, we make no representation as to its accuracy or completeness and it should not be relied upon as such. From time to time, Abbasi & Company (Private) Limited and or any of its officers or directors may, as permitted by applicable laws, have a position, or otherwise be interested in any transaction, in any securities directly or indirectly subject of this report. This report is provided only for the information of professional advisers who are expected to make their own investment decisions without undue reliance on this report. Investments in capital markets are subject to market risk and Abbasi & Company (Private) Limited accepts no responsibility whatsoever for any direct or indirect on sequential loss arising from any use of this report or its contents. In particular, the report takes no account of the investment objectives, financial situation, and needs of investors, who should seek further professional advice or rely upon their own judgment and accumen before making any investment. The views expressed in this report are those of Abbasi & Company (Private) Limited as a firm may have business relationships, including investment—banking relationships, with the companies referred to in this report. Abbasi & Company (Private) Limited does not act as a market maker in the securities of the subject company. Abbasi & Company (Private) Limited or any officers, directors, associates or close relatives do not have a financial interest in the securities of the subject company (Private) Limited or any officers, directors, associates or close relatives are not currently serving or have served in the past three years as a director or officer of the subject compa

#### **VALIDITY OF THE PUBLICATION OR REPORT**

The information may be subject to change without notice, its accuracy is not guaranteed, it may be incomplete or condensed and it may not contain all material information concerning the company, jurisdiction or financial instruments referred to in this report. The valuations, opinions, estimates, forecasts, ratings or risk assessments herein constitutes a judgment as of the date of this report and were based upon several estimates and assumptions and are inherently subject to significant uncertainties and contingencies. It can be expected that one or more of the estimates on which the valuations, opinions, estimates, forecasts, ratings or risk assessments were based will not materialize or will vary significantly from actual results. Therefore, the inclusion of the valuations, opinions, estimates, forecasts, ratings or risk assessments described herein is not to be relied upon as a representation and/or warranty by Abbasi & Company (Private) Limited and/or its other associated and affiliated companies, that:

- I. Such valuations, opinions, estimates, forecasts, ratings or risk assessments or their underlying assumptions will be achieved, and
- II. There is any assurance that future results or events will be consistent with any such valuations, opinions, estimates, forecasts, ratings or risk assessments stated therein

#### **DEFINITION OF TERMS**

TP	Target Price	DDM	Dividend Discount Model	FCF	Free Cash Flows
FCFE	Free Cash Flows to Equity	FCFF	Free Cash Flows to Firm	DCF	Discounted Cash Flows
PE	Price to Earnings Ratio	PB	Price to Book Ratio	BVPS	Book Value Per Share
EPS	Earnings Per Share	DPS	Dividend Per Share	ROE	Return of Equity
ROA	Return on Assets	SOTP	Sum of the Parts	JPB	Justified Price to Book

Ratings are updated to account for any development impacting the economy/sector/company, changes in analysts' assumptions or a combination of these factors.

#### **VALUATION METHODOLOGY**

To arrive at our Target Price, Abbasi & Company (Private) Limited uses different valuation methods which include:

- I. Discounted Cash Flow Model
- II. Dividend Discount Model
- III. Relative Valuation Model
- IV. Sum of Parts Valuation

PREPARED BY

Haroon Abdul Razzaq Phone: (+92) 42 38302028

Ext: 116

Email: haroon@abbasiandcompany.com

RESEARCH DEPARTMENT

6 - Shadman, Lahore Phone: (+92) 42 38302028; Ext: 116, 117 Email: research@abbasiandcompany.com

web: www.abbasiandcompany.com

**HEAD OFFICE** 

6 - Shadman, Lahore

Phone: (+92) 42 38302028 Email: support@abbasiandcompany.com

web: www.abbasiandcompany.com